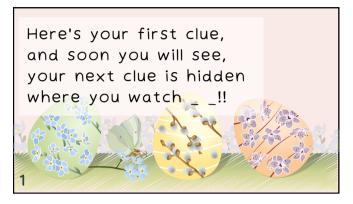

Easter Scavenger Hunt

How to play: Hide each clue with an Easter egg or treat! Put the largest treat with the final card. You will need 11 smaller treats/eggs per person and one larger one for the final clue.

To hide the cards, look at the list below.

Match the number on each card to the place to hide it on the list. Have fun!!



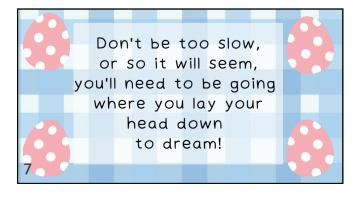










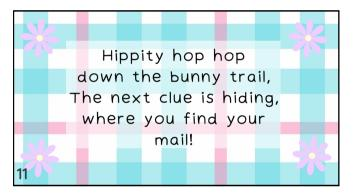




Easter Scavenger Hunt









Yay!! You did it!!
You're challenge is
complete!!
It's now time to rest,
and enjoy all your
treats!!

Clue Number --- Where to hide it

1 --- hand to child (it's the first clue)

2 --- by the TV

3 --- by veggies in the fridge

4 --- inside a shoe

5 --- in or by the bathroom sink

6 --- in the cupboard with dishes

(plates and bowls)

7 --- by a table/sofa/chair leg

8 --- under their pillow

9 --- in the microwave

10 --- in or by the washing machine

11 --- by a mirror

12 --- in mailbox/where you Keep mail

13 --- in their sock drawer:

(LAST CARD - place the largest treat here!)